

23006 IGA GOOD GROCER EAST FREMANTLE DA ISSUE SET 25/10/2023



	Drawing List	
A0.00	Cover Page	Е
A1.00	Survey Plan	D
A1.01	Demolition Plan	D
A1.02	Site & Landscape Plan	F
A2.00	Ground Floor Plan	Е
A2.01	Parking Plan	F
A2.02	Roof Plan	С
A3.00	Demolition Elevations & 3D	Α
A3.01	Elevations - W & N	Е
A3.02	Elevations - S & E	D
A4.00	Sections	D
A8.00	Signage Schedule	В
A9.00	3D Perspectives	Е

	Drawing List	
A0.00	Cover Page	Е
A1.00	Survey Plan	D
A1.01	Demolition Plan	D
A1.02	Site & Landscape Plan	F
A2.00	Ground Floor Plan	Е
A2.01	Parking Plan	F
A2.02	Roof Plan	С
A3.00	Demolition Elevations & 3D	Α
A3.01	Elevations - W & N	Е
A3.02	Elevations - S & E	D
A4.00	Sections	D
A8.00	Signage Schedule	В
A9.00	3D Perspectives	E



Copyright of designs shown herein is retained by this office. Written authority is required for any reproduction.

| Rev | date | State |

a: 11/32 Henry St Fremantle 6160 ASSOCIATES P: (08) 9481 7119

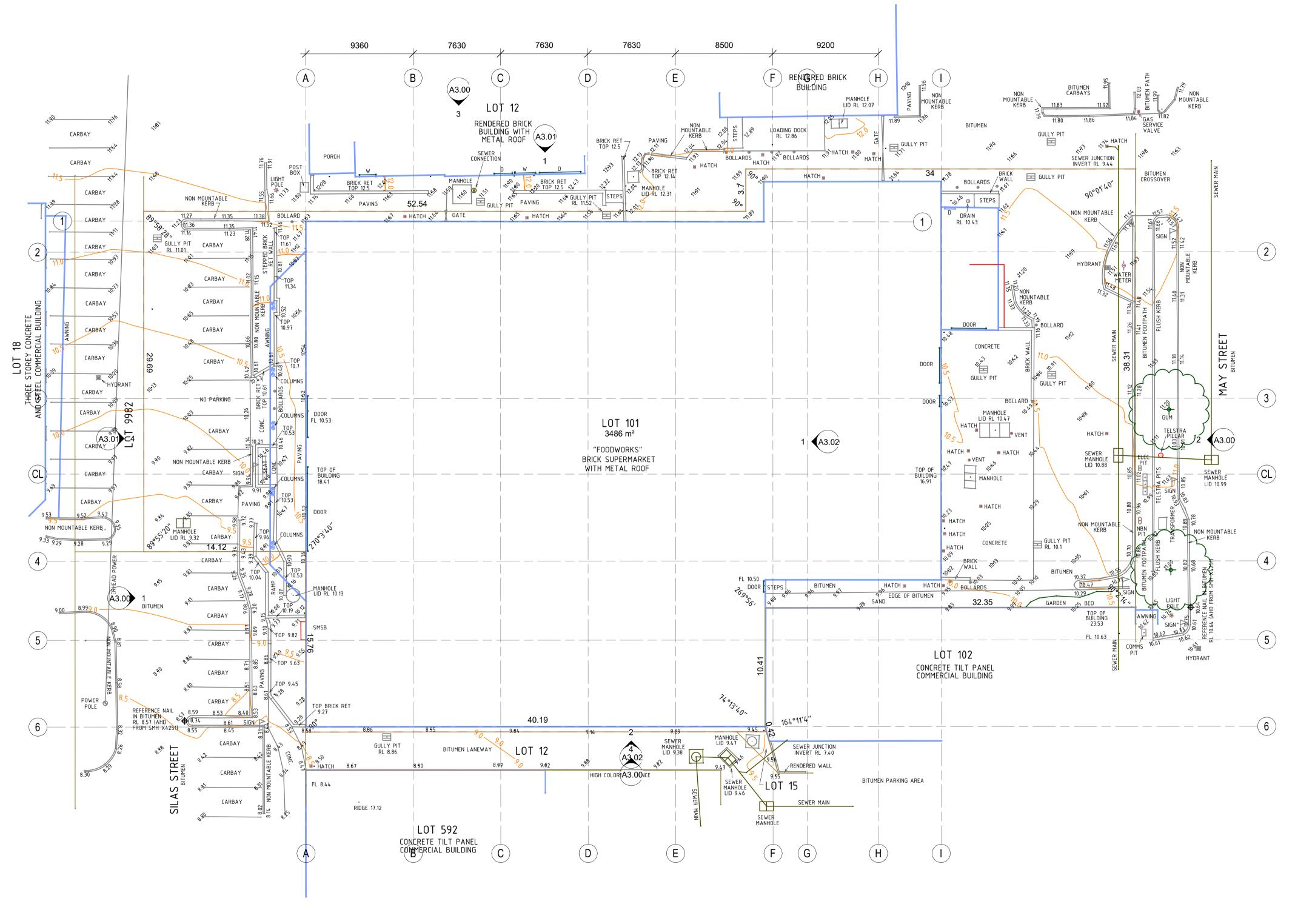


a: 30 Henry St Fremantle 6160 p: (08) 9316 0531

Project 6 SILAS ST EAST FREMANTLE WA Client GREG BRINDLE

Drawing Title Cover Page

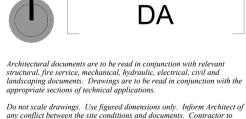
Project No 1 : 500 _{@A1} A0.00 E



Survey Plan
1:200

Lot 101 on DP 71382 C/T Vol 1800 Fol 162

Lot Area: 3486 m² Existing Building Area: 2363 m² Proposed Building Area: 1821 m²



Do not scale drawings. Use figured dimensions only. Inform Architect of any conflict between the site conditions and documents. Contractor to verify all dimensions on site before commencing work. Copyright of designs shown herein is retained by this office. Written authority is required for any reproduction.

 rev
 date
 title

 A
 11.09.23
 Revit Model Package Issued to Client

 B
 15.09.23
 Issued for Information

 C
 22.09.23
 Preliminary DA Issue

 D
 17.10.23
 DA Issue Set Updates



a: 11/32 Henry St Fremantle 6160 p: (08) 9481 7119

e: archi@hartree.com.au

a: 30 Henry St Fremantle 6160 p: (08) 9316 0531

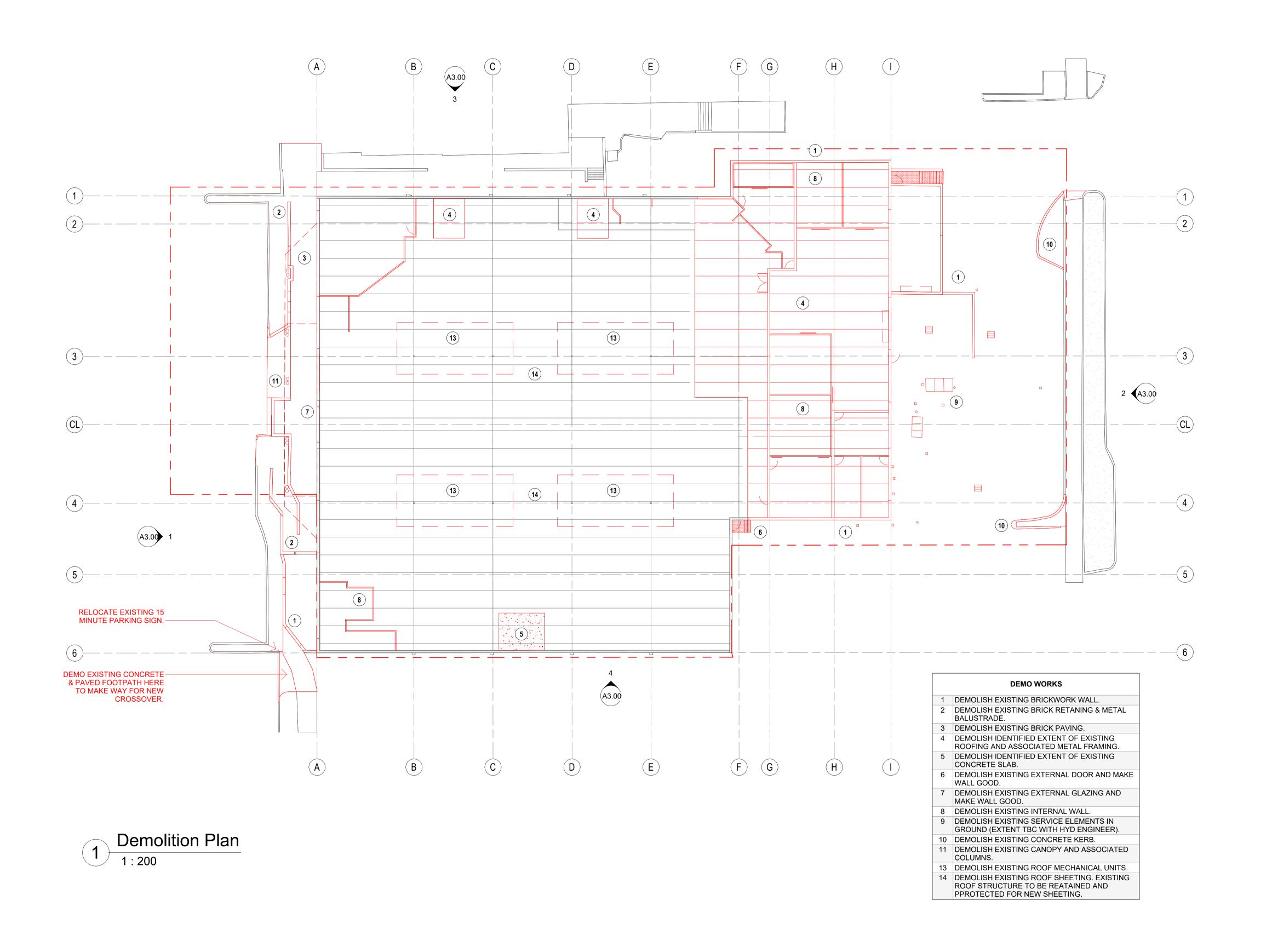
 Project 6 SILAS ST EAST FREMANTLE WA Client GREG BRINDLE

Drawing Title

Survey Plan

MATTHEWS & SCAVALLI

Project No 1:200 ₍₂₎ A1.00 D





Architectural documents are to be read in conjunction with relevant structural, fire service, mechanical, hydraulic, electrical, civil and landscaping documents. Drawings are to be read in conjunction with the appropriate sections of technical applications. Do not scale drawings. Use figured dimensions only. Inform Architect of any conflict between the site conditions and documents. Contractor to verify all dimensions on site before commencing work. Copyright of designs shown herein is retained by this office. Written authority is required for any reproduction.

 rev
 date
 title

 A
 11.09.23
 Revit Model Package Issued to Client

 B
 15.09.23
 Issued for Information

 C
 22.09.23
 Preliminary DA Issue

 D
 25.10.23
 May St Footpath Adjustments

- e: archi@hartree.com.au a: 11/32 Henry St Fremantle 6160
- ASSOCIATES p: (08) 9481 7119 w: www.hartreearchitects.com

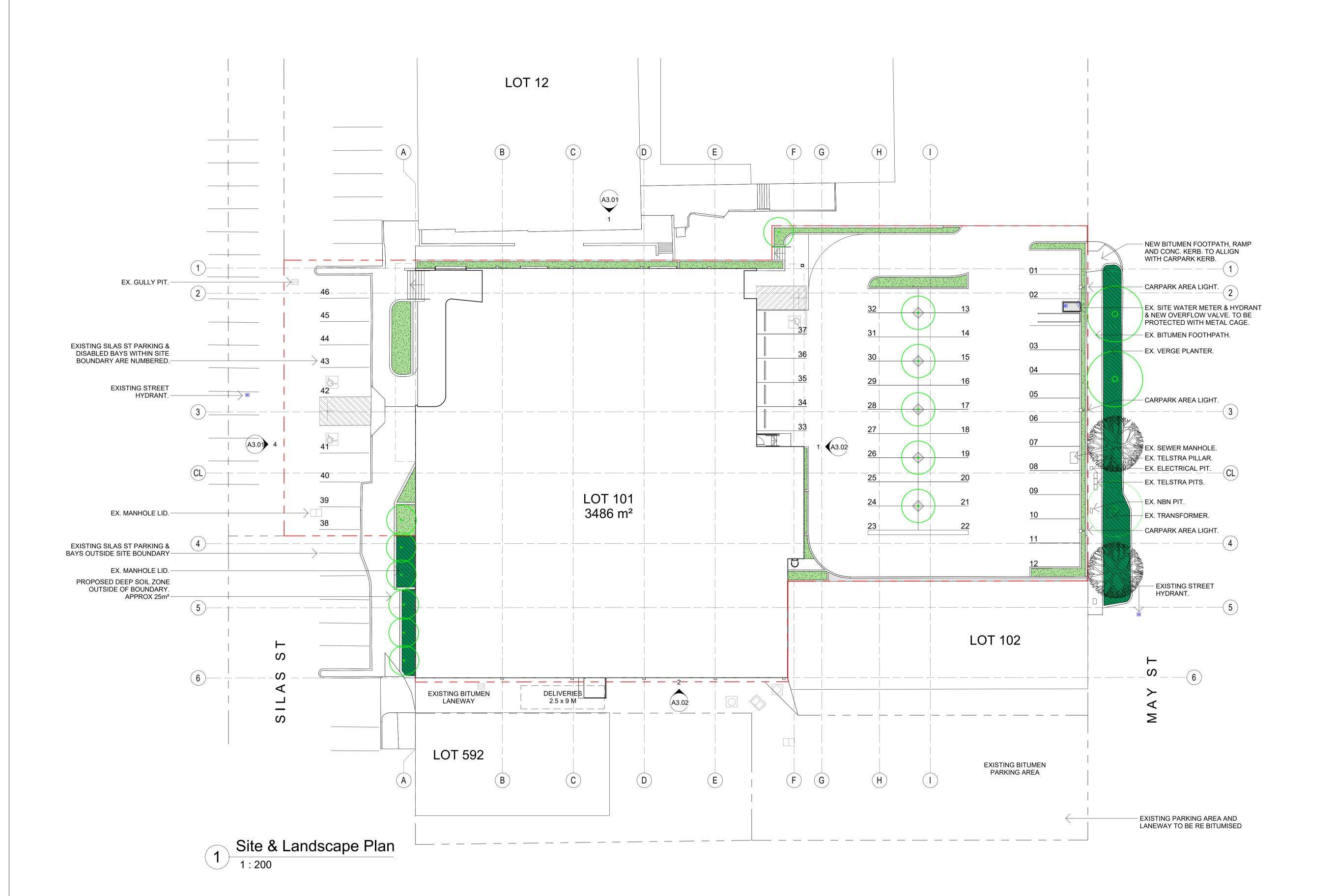


- e: info@mandsarchitects.com.au a: 30 Henry St Fremantle 6160 p: (08) 9316 0531 w: www.mandsarchitecture.com.au
- Project 6 SILAS ST EAST FREMANTLE WA

Client GREG BRINDLE

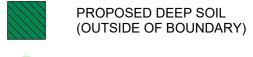
Drawing Title **Demolition Plan**

Project No 1 : 200 @_{A1} A1.01 D



LANDSCAPE LEGEND

PROPOSED DEEP SOIL (WITHIN SITE BOUNDARY)







SITE VS BUILD AREA SCHEDULE

Site Area	3486m²
Existing Build Area	2363m² (68% of site)
Proposed Build Area	1821m² (52% of site)

	DEEP	SOII	_ sc	HED	ULE
_		_			

Deep Soil (Within Boundary)	111 m²
Deep Soil (Outside Boundary)	107 m²
Total	219 m²



DA

Architectural documents are to be read in conjunction with relevant structural, fire service, mechanical, hydraulic, electrical, civil and landscaping documents. Drawings are to be read in conjunction with the appropriate sections of technical applications. Do not scale drawings. Use figured dimensions only. Inform Architect of any conflict between the site conditions and documents. Contractor to verify all dimensions on site before commencing work. Copyright of designs shown herein is retained by this office. Written authority is required for any reproduction.

rev	date	title
С	22.09.23	Preliminary DA Issue
D	12.10.23	DA Coordination Udates
E	17.10.23	DA Issue Set Updates
F	25.10.23	May St Footpath Adjustments

e: archi@hartree.com.au a: 11/32 Henry St Fremantle 6160 p: (08) 9481 7119





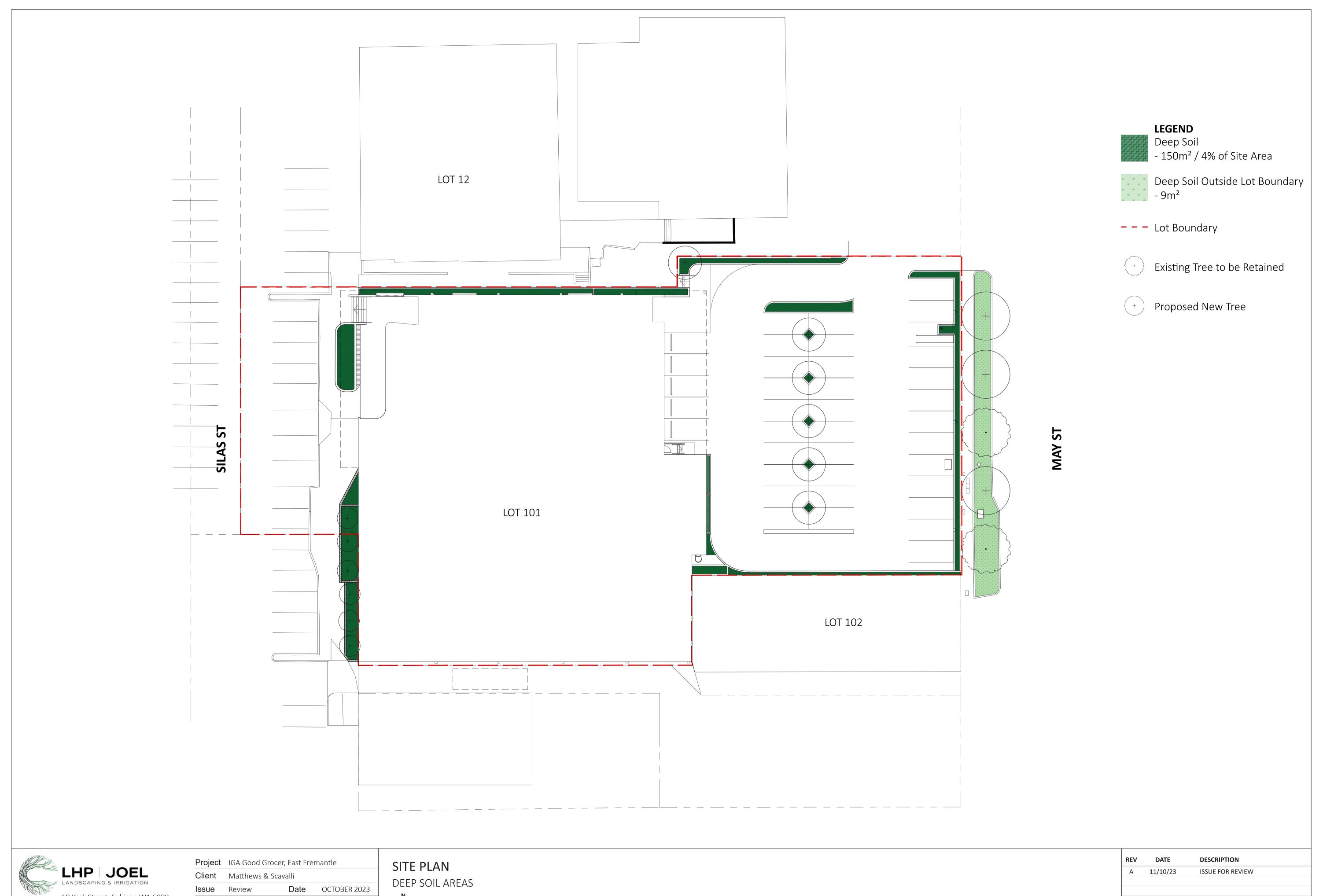
a: 30 Henry St Fremantle 6160 p: (08) 9316 0531 w: www.mandsarchitecture.com.au

Project 6 SILAS ST EAST FREMANTLE WA Client GREG BRINDLE

Drawing Title Site & Landscape Plan

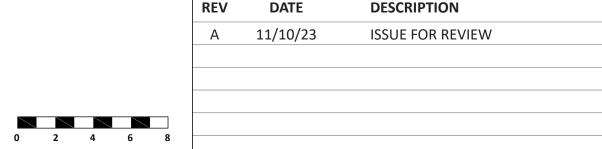
drawing no rev

Project No 1:200 _{@A1} A1.02 F

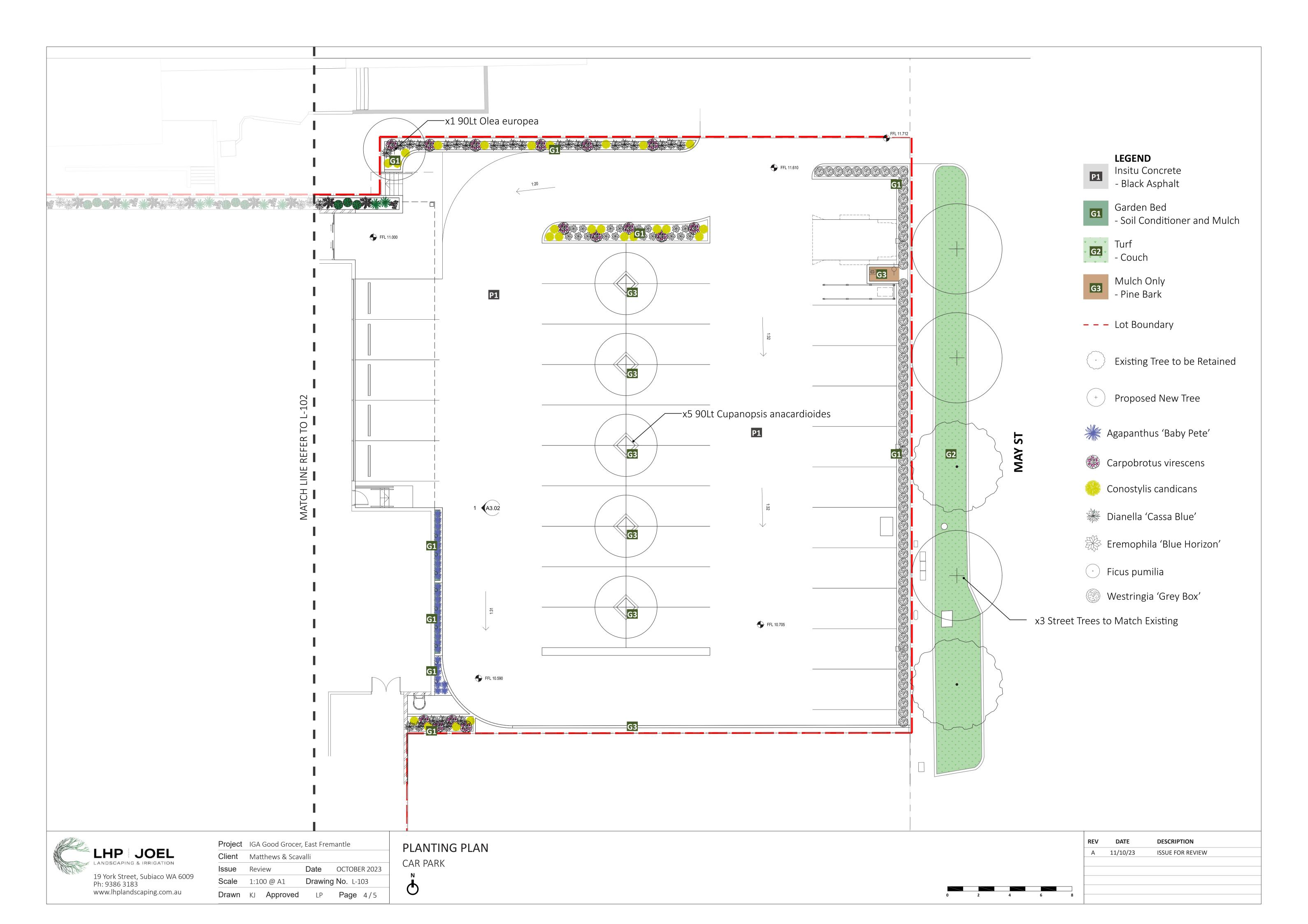


19 York Street, Subiaco WA 6009 Ph: 9386 3183 www.lhplandscaping.com.au

Scale 1:200 @ A1 Drawing No. L-101 Drawn KJ Approved LP Page 2/5







Mix 1 - Car Park



Agapanthus 'Baby Pete' Strappy Shrub 0.4m h x .4m w



Ficus pumilia Climber 0.2m h x 4m w



Carpobrotus virescens
Groundcover
0.3m h x 3m w



Werstringia 'Grey Box' Shrub 0.45m h x 0.45m w



Conostylis candicans Grass 0.3m h x 0.5m w



Dianella 'Cassa Blue' Grass 0.5m h x 0.4m w



Eremophila 'Blue Horizon' Groundcover 0.25m h x 1m w

	Botanical Name	Pot Size	Quantity
	Agapanthus 'Baby Pete'	14cm	30
	Carpobrotus virescens	14cm	15
	Conostylis candicans	14cm	25
	Dianella 'Cassa Blue'	14cm	27
	Eremophila 'Blue Horizon'	14cm	18
•	Ficus pumilia	14cm	9
	Werstringia 'Grey Box'	5Lt	68
	Cupanopsis anacardioides	90Lt	5
	Olea europea	90Lt	1
		Total	198

Mix 2 - Ground Floor



Aspidistra elatior Shrub 1m h x 1m w



Senecio Blue Chalk Sticks Succulent 0.6m h x 0.9m w



Dianella 'Cassa Blue' Grass 0.5m h x 0.4m w



Liriope 'Evergreen Giant' Grass 0.5m h x 0.5m w



Epipremnum 'Snow Queen' Groundcover/Climber 0.2m h x 2m w



Philodendron 'Xanadu' Shrub 0.9m h x 0.7m w

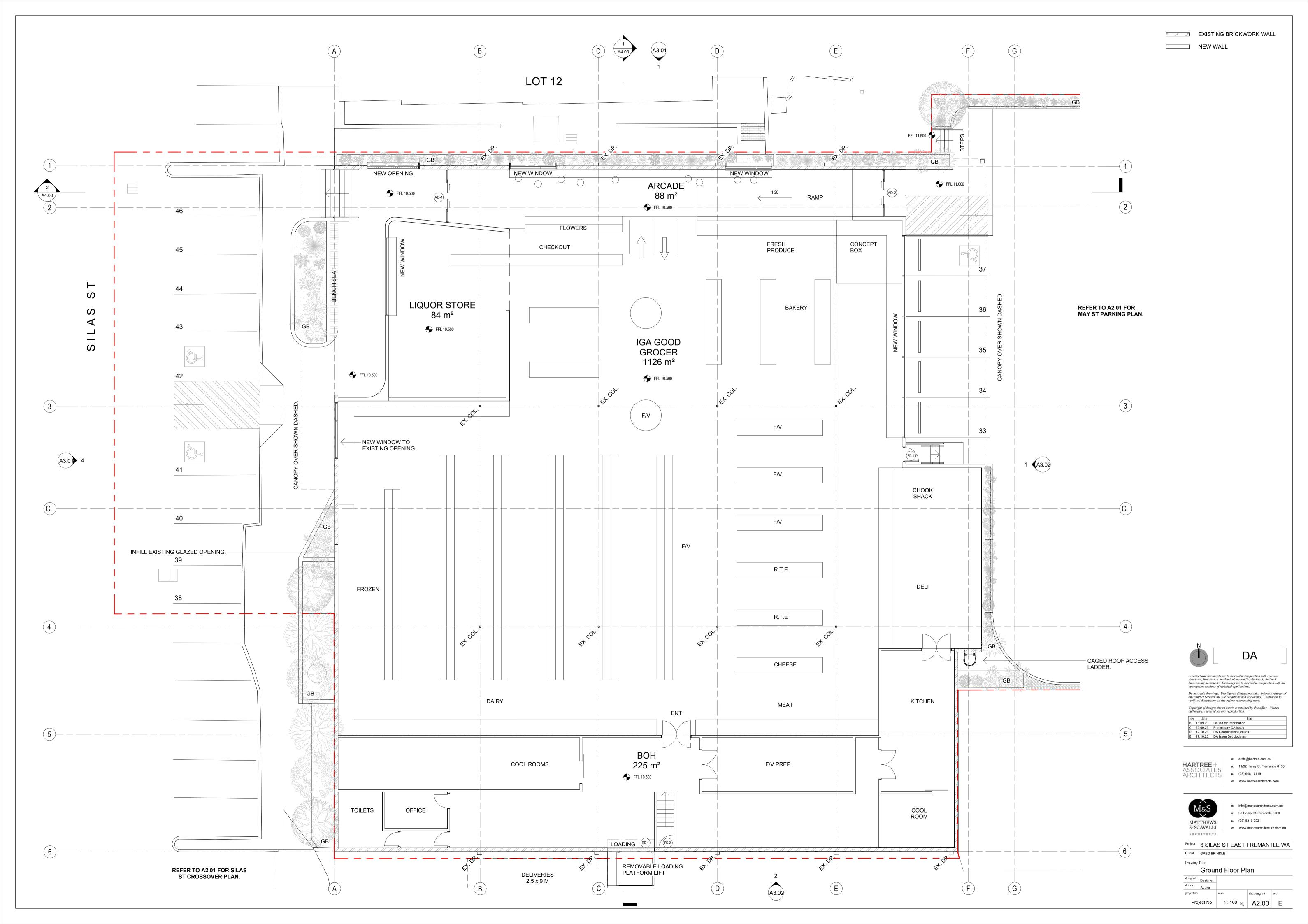
Botanical Name	Pot Size	Quantity
Aspidistra elatior	14cm	23
Dianella 'Cassa Blue'	14cm	44
Liriope 'Evergreen Giant	14cm	44
Epipremnum 'Snow Queen'	14cm	8
Philodendron Xanadu	5Lt	34
Senecio Blue Chalk Sticks	14cm	26
Pyrus 'Nivalis'	90Lt	6
	Total	185

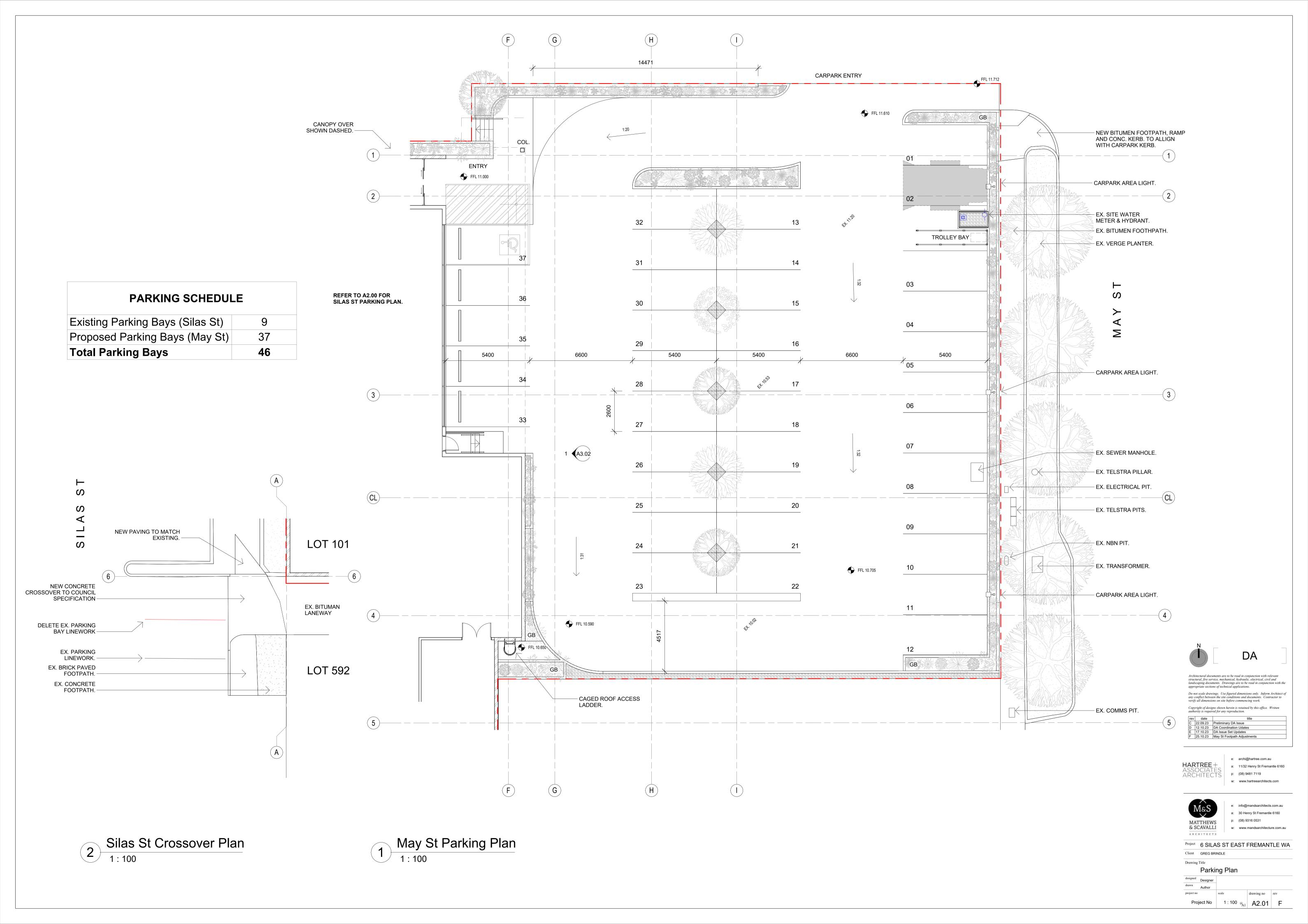
LHP JOEL LANDSCAPING & IRRIGATION
19 York Street, Subiaco WA 6009 Ph: 9386 3183 www.lhplandscaping.com.au

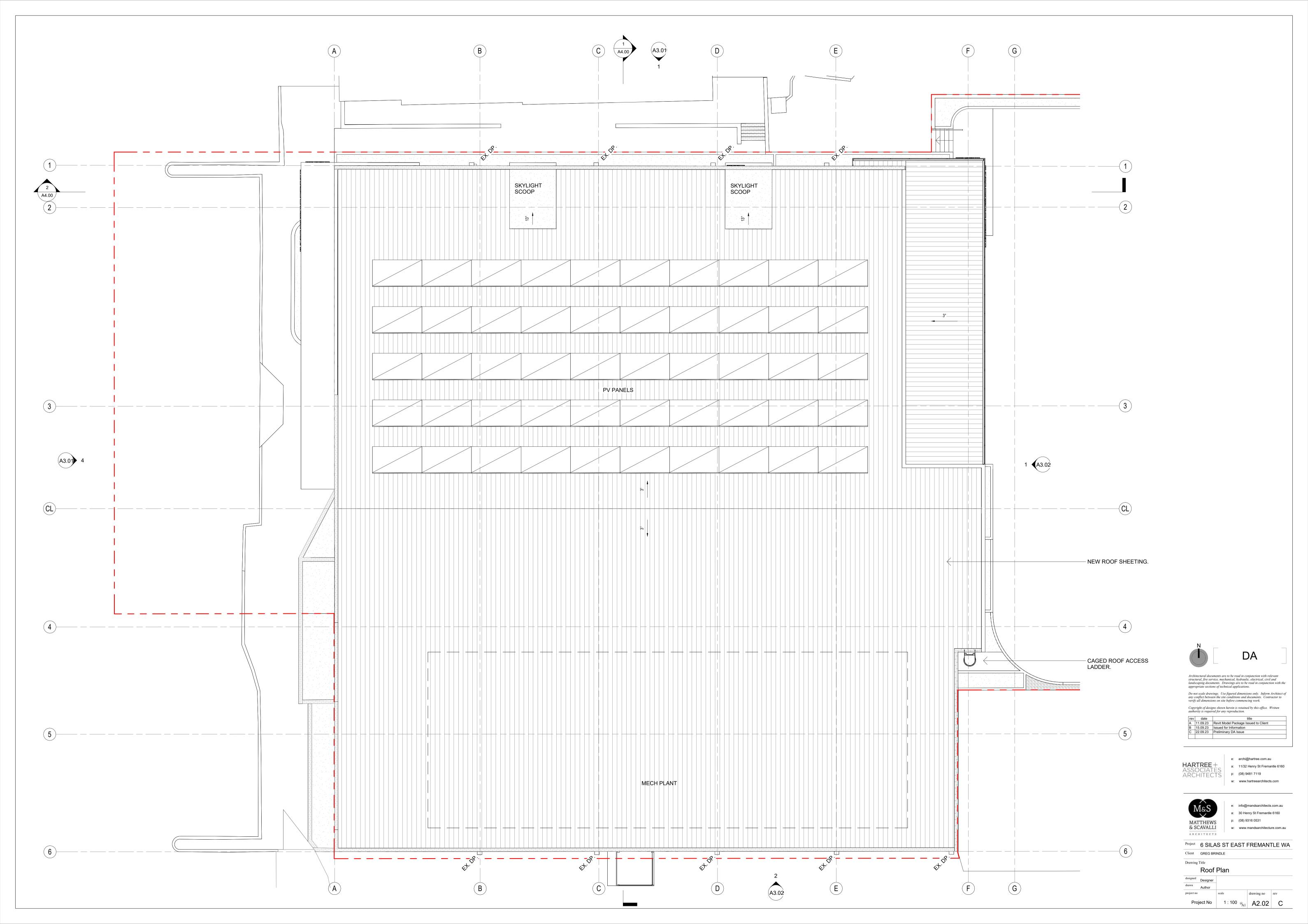
Project	IGA	Good Grocer,	East Frer	mantle
Client	Mat	thews & Scav	alli	
Issue	Revi	ew	Date	OCTOBER 2023
Scale	N/A		Drawing	g No . L-104
Drawn	KJ	Approved	LP	Page 5/5

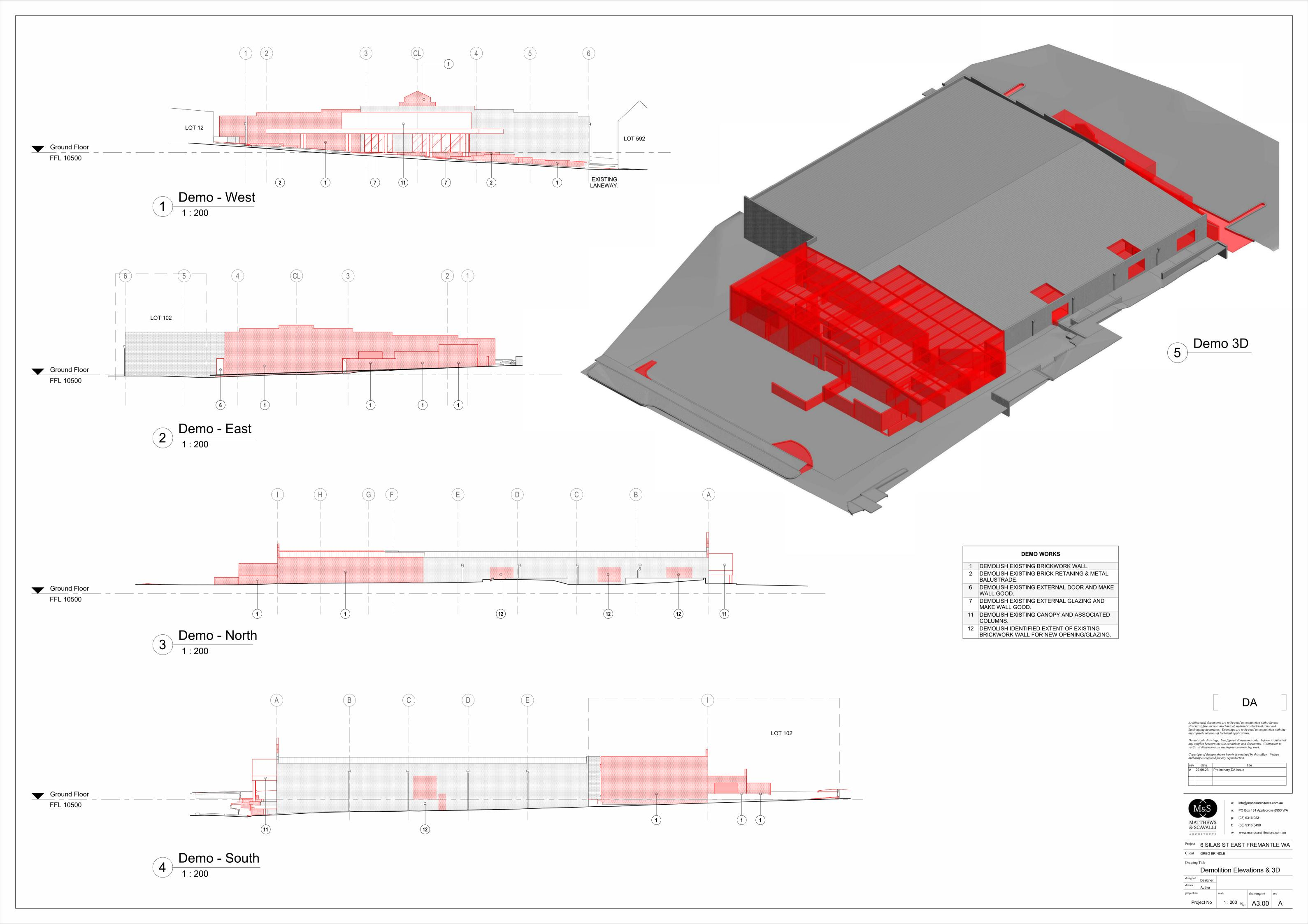
PLANT SCHEDULE

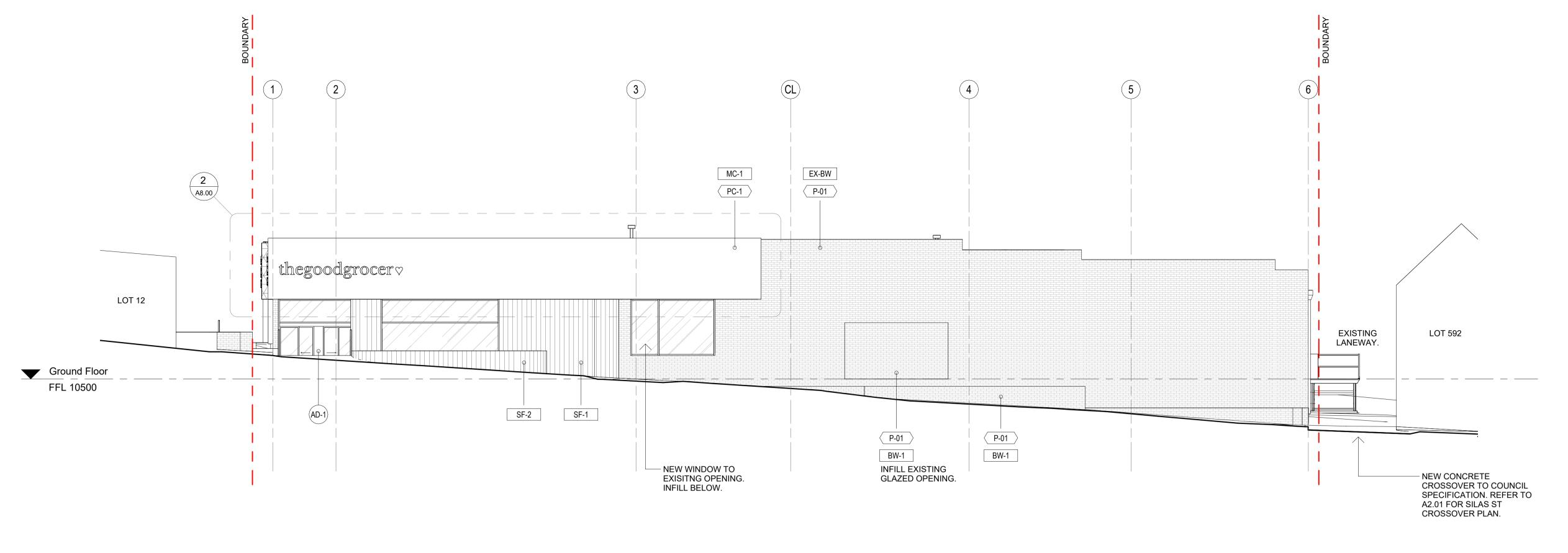
REV	DATE	DESCRIPTION	
Α	11/10/23	ISSUE FOR REVIEW	

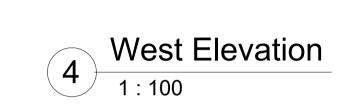


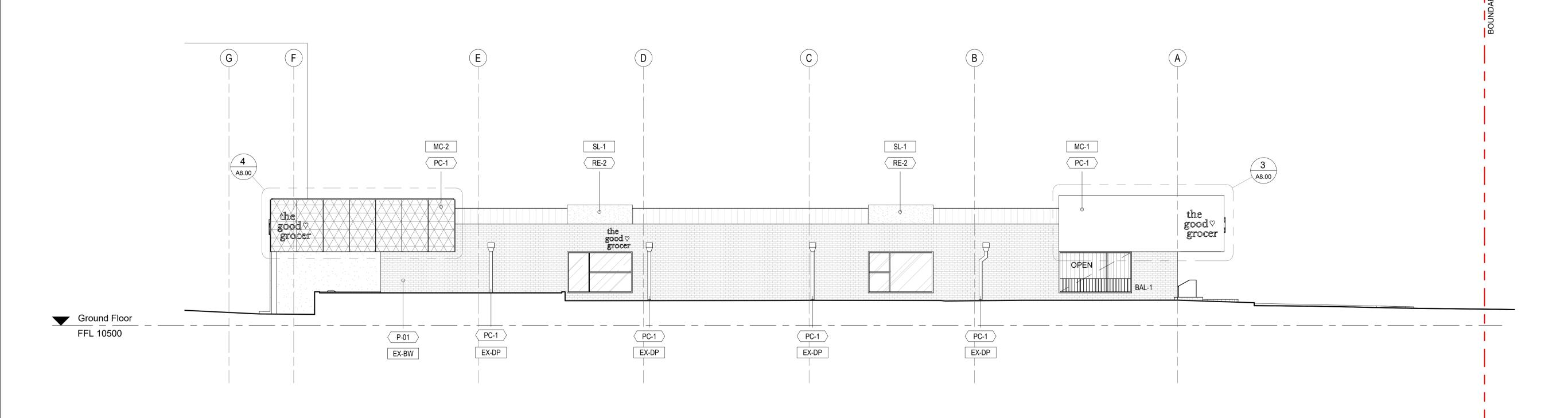













North Elevation

MATERIAL LEGEND



P-01 Black Painted

Brickwork



Bagged

Brickwork



CFC Cladding


Barestone



Vertico Split Face

Blockwork

Light



Dark

Vertico Split Face Acrylic Texture
Blockwork Coat Render

Dark





RE-2

Light

Acrylic Texture Coat Render



MC-1 Metal Cladding

Monument



Cladding

Monument

e: info@mandsarchitects.com.au **MATTHEWS** & SCAVALLI ARCHITECTS

a: 30 Henry St Fremantle 6160 p: (08) 9316 0531 w: www.mandsarchitecture.com.au

w: www.hartreearchitects.com

e: archi@hartree.com.au

DA

Architectural documents are to be read in conjunction with relevant structural, fire service, mechanical, hydraulic, electrical, civil and landscaping documents. Drawings are to be read in conjunction with the appropriate sections of technical applications.

Do not scale drawings. Use figured dimensions only. Inform Architect of any conflict between the site conditions and documents. Contractor to verify all dimensions on site before commencing work.

Copyright of designs shown herein is retained by this office. Written authority is required for any reproduction.

HARTREE + a: 11/32 Henry St Fremantle 6160

 rev
 date
 title

 B
 15.09.23
 Issued for Information

 C
 22.09.23
 Preliminary DA Issue

 D
 17.10.23
 DA Issue Set Updates

 E
 24.10.23
 Signage Update for DA Set

ASSOCIATES ARCHITECTS p: (08) 9481 7119

FINISH

KEYNOTE LEGEND

BAL-1

EX-BW

EX-DP

MC-2

PC-1

RE-2

SF-1

SF-2

SL-1

SUBSTRATE

Automatic Sliding Doors - Silas St Entry

Existing Brickwork

Metal Cladding -Perforated

Paint Type 1 - Black Paint to Brickwork

Powcercoat - Dark

Render Type 2 - Light

Split Face Blockwork

Split Face Blockwork

- Light

- Dark

Skylight

Sawtooth Roof

Existing Rainhead &

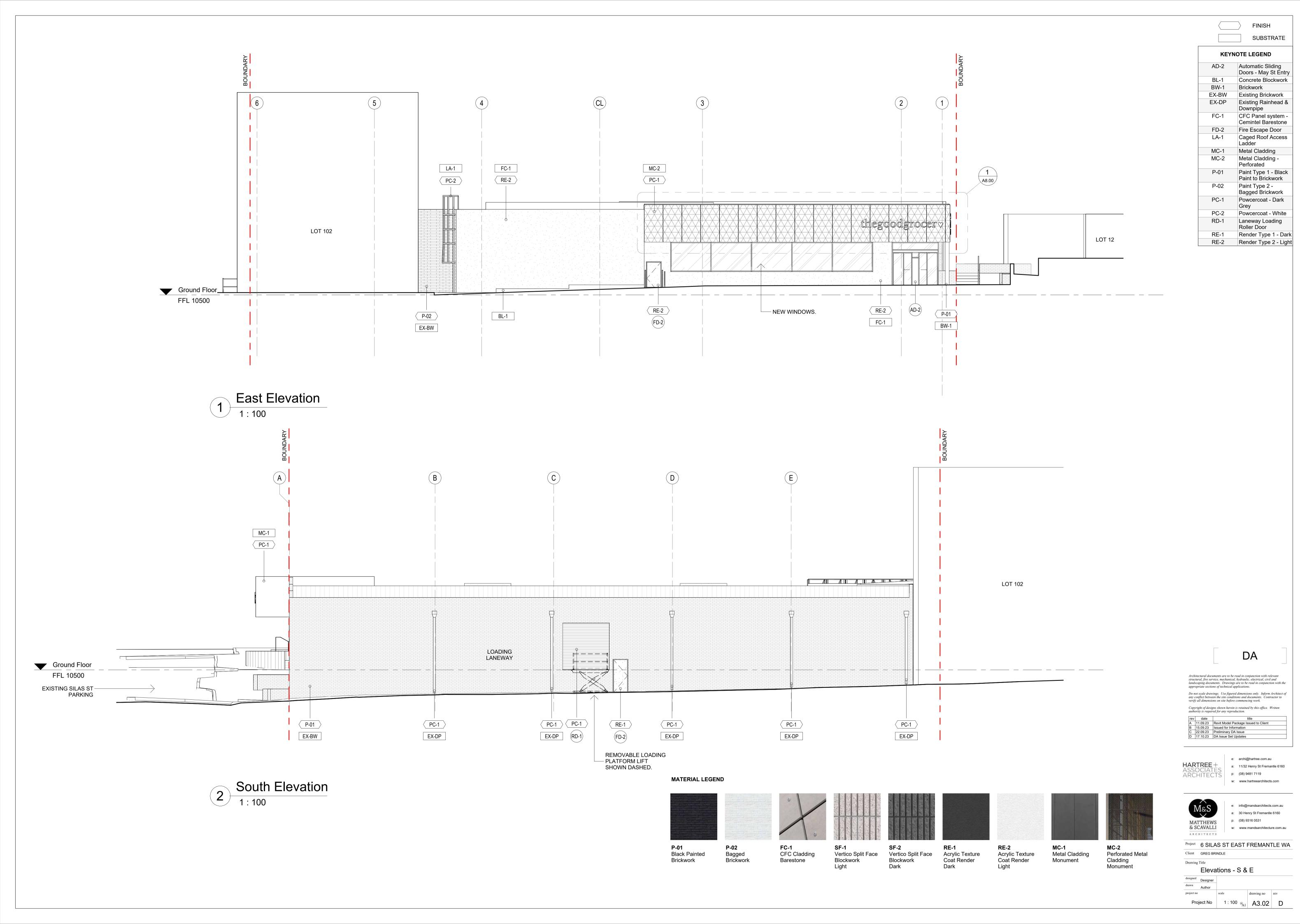
Balustrade 01 Brickwork

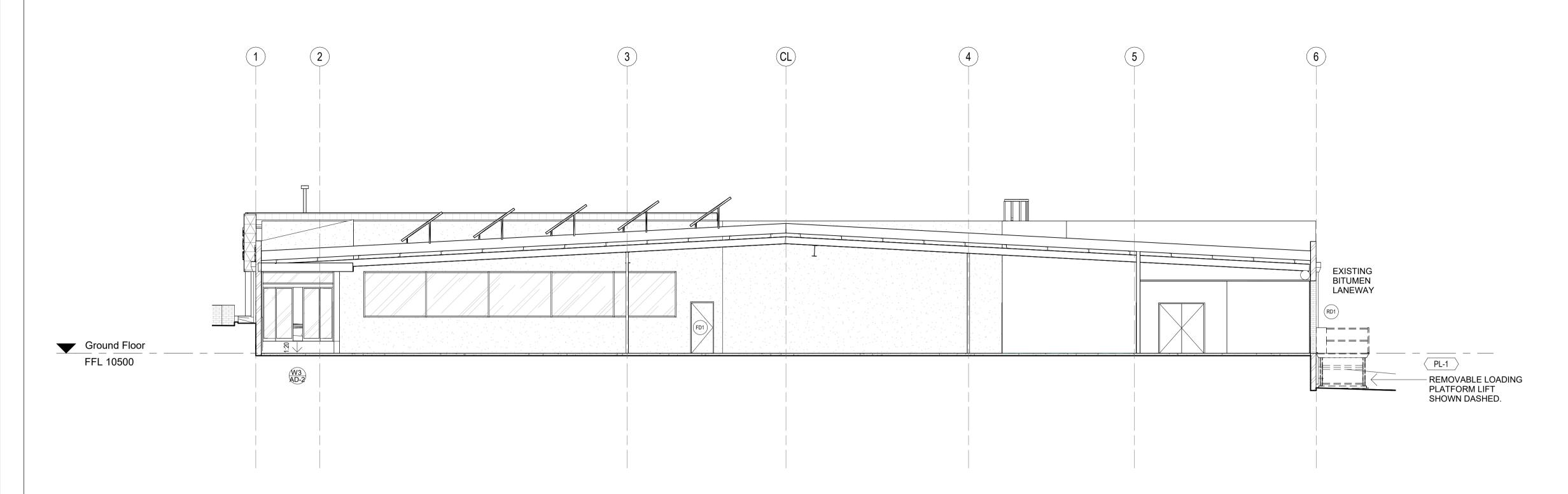
Downpipe Metal Cladding

Project 6 SILAS ST EAST FREMANTLE WA Client GREG BRINDLE Drawing Title

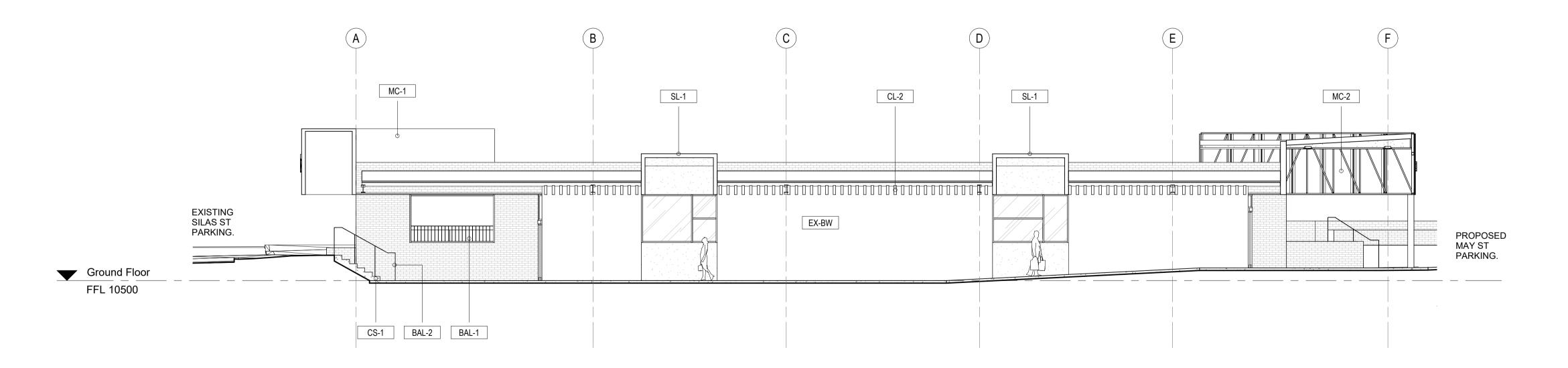
Elevations - W & N

drawing no rev Project No 1 : 100 _{@A1} A3.01 E





Section 1 1:100



Section 2

1:100

KEYNOTE LEGEND BAL-1 Balustrade 01 Balustrade 02 CL-2 Arcade Entry Feature Batten Ceiling CS-1 Concrete Stairs EX-BW **Existing Brickwork** Metal Cladding MC-2 Metal Cladding -Perforated PL-1 Loading Platform Lift Sawtooth Roof Skylight

DA

Architectural documents are to be read in conjunction with relevant structural, fire service, mechanical, hydraulic, electrical, civil and landscaping documents. Drawings are to be read in conjunction with the appropriate sections of technical applications. Do not scale drawings. Use figured dimensions only. Inform Architect of any conflict between the site conditions and documents. Contractor to verify all dimensions on site before commencing work. Copyright of designs shown herein is retained by this office. Written authority is required for any reproduction.

rev date title
A 11.09.23 Revit Model Package Issued to Client
B 15.09.23 Issued for Information
C 22.09.23 Preliminary DA Issue
D 17.10.23 DA Issue Set Updates

e: archi@hartree.com.au HARTREE +
ASSOCIATES
ARCHITECTS

e. alchiginatiee.com.ad

a: 11/32 Henry St Fremantle 6160

p: (08) 9481 7119

MATTHEWS & SCAVALLI

e: info@mandsarchitects.com.au a: 30 Henry St Fremantle 6160 p: (08) 9316 0531

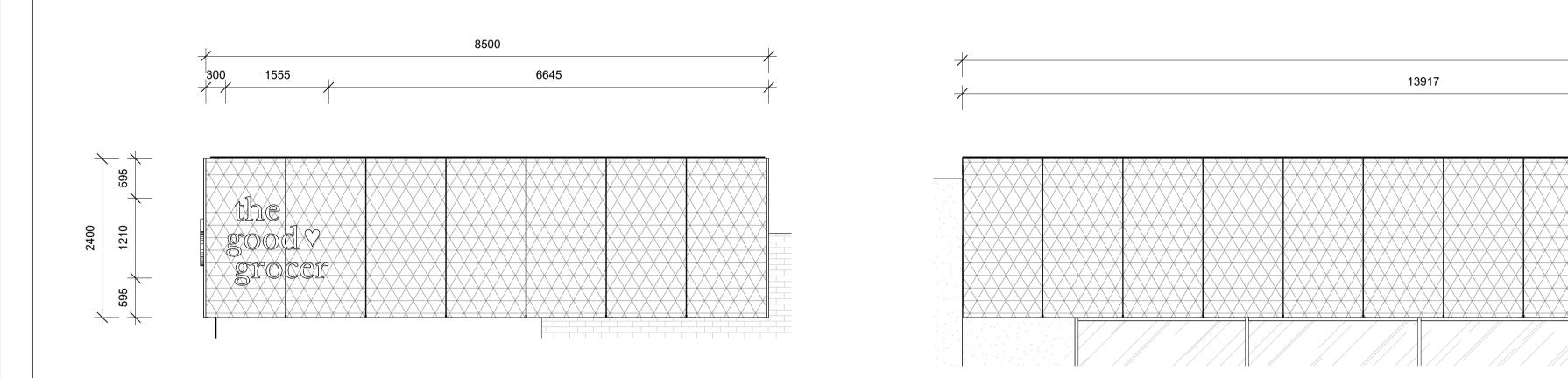
w: www.hartreearchitects.com

w: www.mandsarchitecture.com.au ARCHITECTS

Project 6 SILAS ST EAST FREMANTLE WA Client GREG BRINDLE

Drawing Title Sections

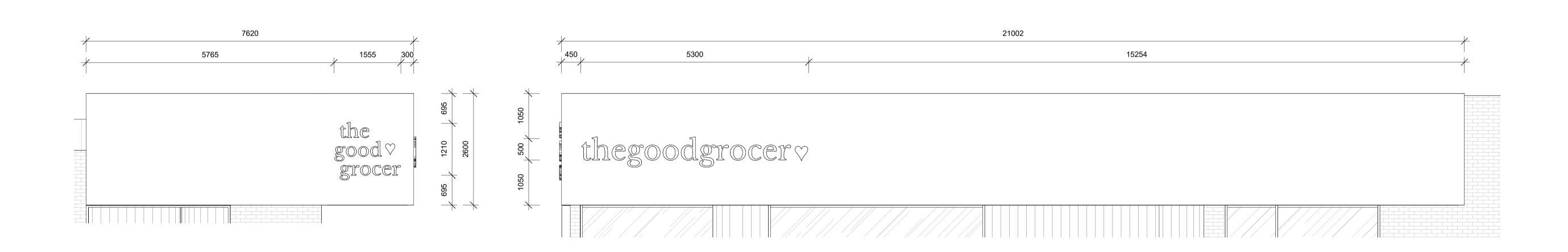
Project No 1 : 100 @_{A1} A4.00 D



4 North - Callout 2

1:50

East - Callout 1



North - Callout 1

West - Callout 1

SIGNAGE SCHEDULE

TYPE: AWNING FASCIA SIGN FONT: LIBRE BASKERVILLE HEIGHT: 500mm H

DEPTH: 500mr

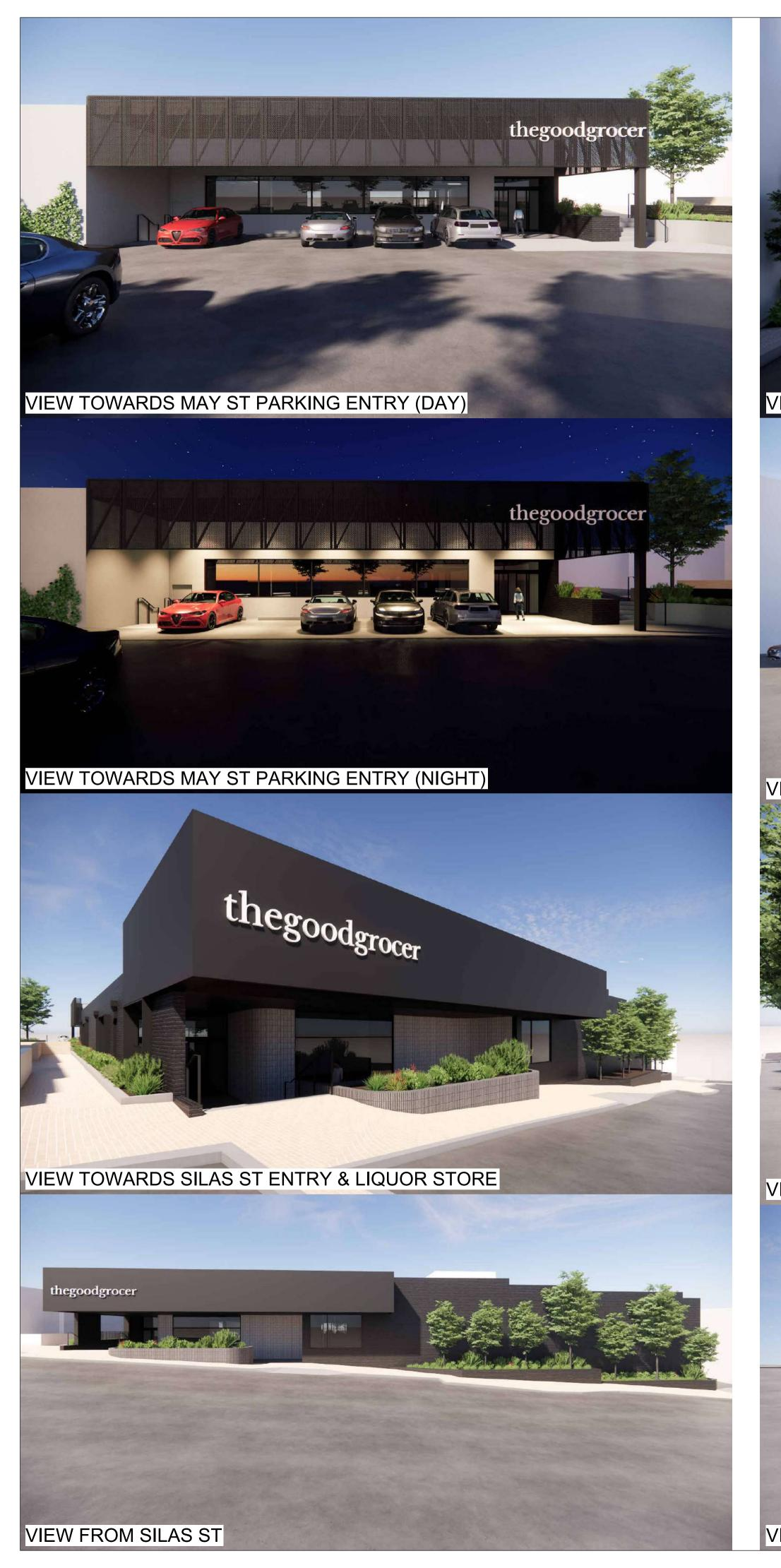
COLOUR: WHITE / ILLUMINATED AT NIGHT




Signage Schedule

Project No 1:50 _{@A1} A8.00 B

Drawing Title







DA

Architectural documents are to be read in conjunction with relevant structural, fire service, mechanical, hydraulic, electrical, civil and landscaping documents. Drawings are to be read in conjunction with the appropriate sections of technical applications.

Do not scale drawings. Use figured dimensions only. Inform Architect of any conflict between the site conditions and documents. Contractor to verify all dimensions on site before commencing work.

Copyright of designs shown herein is retained by this office. Written authority is required for any reproduction.

 rev
 date
 title

 B
 15.09.23
 Issued for Information

 C
 22.09.23
 Preliminary DA Issue

 D
 17.10.23
 DA Issue Set Updates

 E
 25.10.23
 May St Footpath Adjustments

HARTREI ASSOCIA ARCHITE e: archi@hartree.com.au
a: 11/32 Henry St Fremantle 6160
p: (08) 9481 7119



e: info@mandearchitects.com

a: 30 Henry St Fremantle 6160

w: www.mandsarchitecture.com.au

Project 6 SILAS ST EAST FREMANTLE WA
Client GREG BRINDLE

Drawing Title
3D Perspectives

designed Designer
drawn Author

scale drawing n

drawing no rev

(A) A9.00 E